

Population

At A Glance

Scan me for more information



Economic Indicators

County Judge Lina Hidalgo Commissioner, Precinct 1 Rodney Ellis Commissioner, Precinct 2 Adrian Garcia Commissioner, Precinct 3 Tom S. Ramsey Commissioner, Precinct 4 Lesley Briones

Department of Economic Equity & Opportunity 713.274.1400

1001 Preston Houston, TX 77002 hcoed.harriscountytx.gov

Labor Force



2.6 MILLION **Total Employees**

\$81.506 Average Annual Wage



334,475 Employees in Health Care & Social Assistance Industry Sector

55,852 Employees in Mining/ Quarrying /Oil & Gas (4x the U.S. Avg. at the end of 2023)

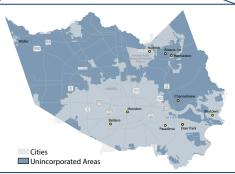





59,359 **Engineers &** Architects

Location





Largely unicorporated areas and 34 cities including Houston, our county seat.





Global Presence

Other (Non-Hispanic or Latino)

29.0%










FORTUNE 500 Headquarters



State OR Local Income Tax

Education



Sources: Harris County; U.S. Census Bureau, 2023 Population Estimates; 2022 American Community Survey (ACS 1-Year Est.); International Trade Administration, 2022 Metropolitan Export Series; U.S. Department of Commerce, Bureau of Economic Analysis, 2022 GDP by County, Bureau Labor of Statistics, 2023Q3 Quarterly Census of Employment and Wages; 2023 Fortune 500; Houston Airport System, 2022 Annual Report; Port Houston Statistics; JobsEQ 2023Q3 Labor & Wage Trends, 2023Q3 Occupation Snapshot